- pkgsrc -

The NetBSD Packages Collection

Jan Schaumann jschauma@netbsd.org 136D 027F DC29 8402 7B42 47D6 7C5B 64AF AF22 6A4C

Jan Schaumann

February 8, 2006

Topics covered

- Concept of Software Package Management
- Features of pkgsrc
- Using pkgsrc
 - Using binary packages
 - Building packages from source
 - Updating packages
 - Deploying large numbers of binary packages
- A look ahead

Basic distinction between *shareable* and *unshareable* files.

Shareable content:

- essential components that remain the same across multiple hosts
- often possible to mount read-only
- may overlap with *local* data

Unshareable content:

- data that needs to be individual to each host
- data that changes often
- may overlap with *local* data

Slide 3

Jan Schaumann

	shareable content	unshareable content
static		
variable		

	shareable content	unshareable content
static	/usr	
	/opt	
variable		

	shareable content	unshareable content
static	/usr	/etc
	/opt	/boot
variable		

	shareable content	unshareable content
static	/usr	/etc
	/opt	/boot
variable	/var/mail	
	/var/spool/news	

	shareable content	unshareable content
static	/usr	/etc
	/opt	/boot
variable	/var/mail	/var/run
	/var/spool/news	/var/lock

General Concepts: System Software vs. Third Party Software

Consider:

- OS upgrades vs. software upgrades
- configuration files get mixed up
- duplicates or conflicting versions in the base system vs. the add-ons
- startup scripts, dæmons
- Iocation of third party software
- proprietary third party software

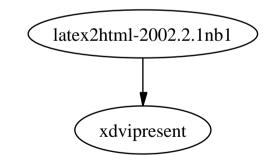
General Concepts: Why use a Package Management System?

Sure, you could install everything by hand. But ...

- thousands of applications and libraries are available
- binaries are not available for all platforms
- compilation from source is not always trivial
 - "90% of everything is crud"
 - platform and compiler issues may arise
 - different ways of satisfying dependencies / optional features
- how to maintain a database of installed applications?
- dependencies among applications and libraries grow rather complex

General Concepts: Complexity of Dependencies

An example: Let's install some software to produce nice slides!

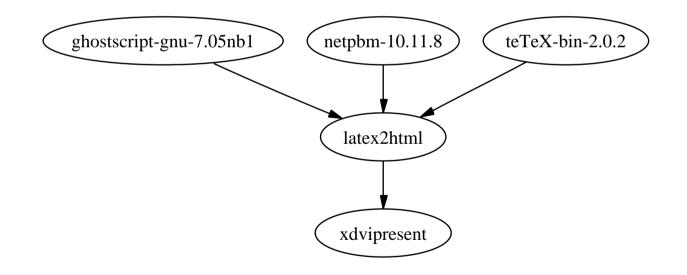


Jan Schaumann

February 8, 2006

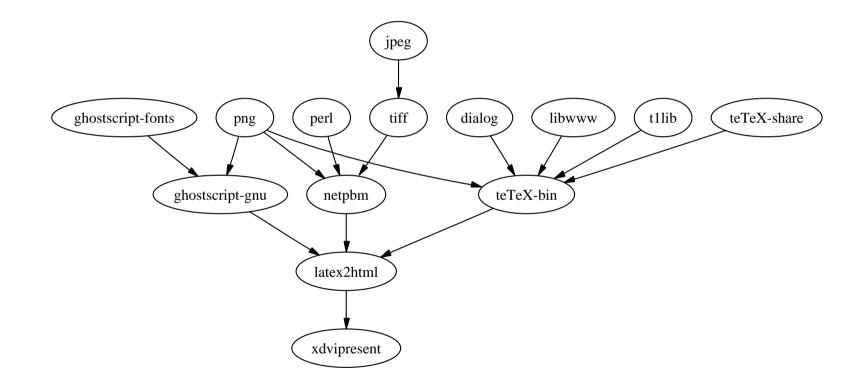
General Concepts: Complexity of Dependencies

An example: Let's install some software to produce nice slides!



General Concepts: Complexity of Dependencies

An example: Let's install some software to produce nice slides!



Jan Schaumann

General Concepts: Package Management

Important aspects of package management:

- available for virtually all OS
- may include building from source as well as binary package management
- easily determine what is installed
- keep track of where things are installed
- make consistent use of the package manager
- consider providing separate "depots" or "views" for different purposes
- teach users to use the tools

Enter pkgsrc...

```
$ wtf pkgsrc
Gee... I don't know what pkgsrc means...
$
```



Jan Schaumann

February 8, 2006

Enter pkgsrc...

```
$ wtf pkgsrc
Gee... I don't know what pkgsrc means...
$
```

"The NetBSD Packages Collection (pkgsrc) is a framework for building third-party software on NetBSD and other UNIX-like systems, currently containing nearly 5300 packages. It is used to enable freely available software to be configured and built easily on supported platforms."



Jan Schaumann

February 8, 2006

NetBSD (1997)

- NetBSD (1997)
- Solaris first non-NetBSD platform supported, aka "Zoularis" (1999)

- NetBSD (1997)
- Solaris first non-NetBSD platform supported, aka "Zoularis" (1999)
- Linux (1999)

- NetBSD (1997)
- Solaris first non-NetBSD platform supported, aka "Zoularis" (1999)
- Linux (1999)
- Darwin / Mac OS X (2001)

- NetBSD (1997)
- Solaris first non-NetBSD platform supported, aka "Zoularis" (1999)
- Linux (1999)
- Darwin / Mac OS X (2001)
- FreeBSD (2002)

- NetBSD (1997)
- Solaris first non-NetBSD platform supported, aka "Zoularis" (1999)
- Linux (1999)
- Darwin / Mac OS X (2001)
- FreeBSD (2002)
- OpenBSD (2002)

- NetBSD (1997)
- Solaris first non-NetBSD platform supported, aka "Zoularis" (1999)
- Linux (1999)
- Darwin / Mac OS X (2001)
- FreeBSD (2002)
- OpenBSD (2002)
- IRIX (2002)

- NetBSD (1997)
- Solaris first non-NetBSD platform supported, aka "Zoularis" (1999)
- Linux (1999)
- Darwin / Mac OS X (2001)
- FreeBSD (2002)
- OpenBSD (2002)
- IRIX (2002)
- BSD/OS (2003)

- NetBSD (1997)
- Solaris first non-NetBSD platform supported, aka "Zoularis" (1999)
- Linux (1999)
- Darwin / Mac OS X (2001)
- FreeBSD (2002)
- OpenBSD (2002)
- IRIX (2002)
- BSD/OS (2003)
- AIX (2003)

- NetBSD (1997)
- Solaris first non-NetBSD platform supported, aka "Zoularis" (1999)
- Linux (1999)
- Darwin / Mac OS X (2001)
- FreeBSD (2002)
- OpenBSD (2002)
- IRIX (2002)
- BSD/OS (2003)
- AIX (2003)
- Interix Microsoft Windows Services for Unix (2004)

- NetBSD (1997)
- Solaris first non-NetBSD platform supported, aka "Zoularis" (1999)
- Linux (1999)
- Darwin / Mac OS X (2001)
- FreeBSD (2002)
- OpenBSD (2002)
- IRIX (2002)
- BSD/OS (2003)
- AIX (2003)
- Interix Microsoft Windows Services for Unix (2004)
- DragonFlyBSD (2004)

- NetBSD (1997)
- Solaris first non-NetBSD platform supported, aka "Zoularis" (1999)
- Linux (1999)
- Darwin / Mac OS X (2001)
- FreeBSD (2002)
- OpenBSD (2002)
- IRIX (2002)
- BSD/OS (2003)
- AIX (2003)
- Interix Microsoft Windows Services for Unix (2004)
- DragonFlyBSD (2004)
- OSF/1 (2004)

pkgsrc Terminology

"pkgsrc" – the NetBSD Packages Collection (ie the package management system)

"port" – In NetBSD terminology, *"port"* refers to a different architecture; FreeBSD and OpenBSD refer to what we call a *"package"* with the word *"port"*.

"package" – A set of files and building instructions that describe what's necessary to build a certain piece of software using pkgsrc. Packages are traditionally stored under /usr/pkgsrc.

"binary package" – A set of binaries built with pkgsrc from a distfile and stuffed together in a single .tgz file so it can be installed on machines of the same machine architecture without the need to recompile.

"distfile" – The file(s) that are provided by the author of the piece of software to distribute his or her work. All the changes necessary to build on NetBSD are reflected in the corresponding *package*. Distfiles are usually fetched into /usr/pkgsrc/distfiles.

Jan Schaumann

Features of pkgsrc

Some of the more obvious features:

- fetching of *distfiles*
- dependency checking
- installation of the *package* and all dependencies
- maintenance of package database, including checksums of all files
- upgrade procedures:
 - automatically upgrade all installed packages
 - automatically upgrade a single package and all dependents
 - upgrade a package in place (careful!)
- all of the above applies equally to *binary packages* as well as building from source

Features of pkgsrc

Some more subtle features:

- integrity checking via recorded checksum
- automatic patching of sources where necessary
- verification of acceptable licenses
- entral configuration file to control pkgsrc behavior (/etc/mk.conf lots of knobs! See pkgsrc/mk/defaults/mk.conf)
- checking of installed packages against known vulnerabilities
- pkgsrc release engineering HEAD and quarterly stable branches

Using pkgsrc: Getting Started

There are three ways to get pkgsrc:

- via *sup*: release=pkgsrc
- via cvs: cvs -d anoncvs@anoncvs.nebsd.org:/cvsroot co -P pkgsrc
- via *ftp*:

ftp://ftp.netbsd.org/pub/NetBSD/NetBSD-current/tar_files/pkgsrc.tar.gz

On non-NetBSD platforms, you also need the necessary tools:

- via binary bootstrap kits available from ftp://ftp.netbsd.org/pub/NetBSD/packages/bootstrap-pkgsrc/
- via pkgsrc itself:
 - # cd /usr/pkgsrc/bootstrap
 # more README
 - # ./bootstrap

Using pkgsrc: Using binary packages

Using pkg_add(1):

Precompiled packages are stored on ftp.netbsd.org and its mirrors in the directory /pub/NetBSD/packages.

Installation is as easy as
pkg_add \\
ftp://ftp.netbsd.org/pub/NetBSD/packages/`uname -r`/`uname -p`/All/package.tgz

Influenced by (among others):

- LOCALBASE place where all packages are installed; defaults to /usr/pkg
- PKG_DBDIR place where information about all packages is stored; defaults to /var/db/pkg
- PKG_PATH list of directories in which to look for binary packages; defaults to /usr/pkgsrc/packages/All.

Jan Schaumann

Using pkgsrc: Building packages from source

Package components:

- Makefile instructions on how to download and build the software
- distinfo checksum of the distfiles
- patches/* any patches necessary to make the software build
- DESCR a description of the package
- PLIST the list of files that are installed
- a number of other optional files

Using pkgsrc: Building packages from source

A simple package: *net/tor*

DISTNAME=	tor-0.0.9.3
CATEGORIES=	net security
MASTER_SITES=	http://tor.eff.org/dist/

MAINTAINER= jschauma@NetBSD.org HOMEPAGE= http://tor.eff.org COMMENT= Anonymizing overlay network for TCP

.include "../../mk/bsd.prefs.mk"

.if !empty(PKGSRC_COMPILER:Mmipspro) CFLAGS+= -c99 .endif

do-install:

\${INSTALL_PROGRAM} \${WRKSRC}/src/or/tor \${PREFIX}/bin/tor
\${INSTALL_SCRIPT} \${WRKSRC}/contrib/torify \${PREFIX}/bin/torify
\${INSTALL_MAN} \${WRKSRC}/doc/tor.1 \${PREFIX}/man/man1/tor.1
\${INSTALL_MAN} \${WRKSRC}/contrib/torify.1 \${PREFIX}/man/man1/torify.1

.include "../../security/openssl/buildlink3.mk"
.include "../../mk/bsd.pkg.mk"

Using pkgsrc: Building packages from source

cd /usr/pkgsrc/net/tor
make install

marce motart

Easy! But what exactly happens here?

Using pkgsrc: Building packages from source

cd /usr/pkgsrc/net/tor

make install

Easy! But what exactly happens here?

make performs the following steps:

- 1. fetch distfile
- 2. make sure checksum matches
- 3. install dependencies (repeating these steps for each)
- 4. extract distfile
- 5. apply any patches (if necessary)
- 6. configure software
- 7. build software
- 8. install software

Using pkgsrc: Creating binary packages

cd /usr/pkgsrc/net/tor

make package

Easy! But what exactly happens here?

Using pkgsrc: Creating binary packages

- # cd /usr/pkgsrc/net/tor
- # make package
- Easy! But what exactly happens here?

Not all that complicated:

- \varTheta make install
- create binary package by including all the files and the meta-information in a tarball

Meta-information includes:

- build information, such as OPSYS, OS_VERSION, CFLAGS, etc.
- a one-line comment
- contents of the package, including checksums of all files; list of dependencies
- a description of the package

Jan Schaumann

Holy Grail: During the upgrade process – which doesn't affect the running system – all dependents are upgraded as well (*iff* necessary).

In reality, this can get hairy!

Possibilities in pkgsrc:

- delete package, rebuild and reinstall
- replace package without rebuilding dependencies
- delete package, remembering all dependents, then rebuild them all

Delete package, rebuild and reinstall:

```
# make deinstall clean install
Or
# pkg_delete <pkg-old> && pkg_add <pkg-new>
```

- most simple approach
- works well for *leaf* packages
- well, works only for *leaf* packages

Slide 41

Replace package without rebuilding dependencies:

```
# make replace
Or
# pkg_add -u <pkg>
```

- register all dependents
- (force) delete existing package
- install new package
- register / update all dependents
- Problem: dependents may not work (correctly) with new version

Delete package, remembering all dependents, then rebuild them all:

make update

Note that this is the *only* way to guarantee that all packages will work with each other!

Problems:

- during rebuild process, the system is in unstable condition
- what if rebuild of one of the packages fails?
- highly "destructive" for upgrades of essential packages (such as libpng)

Solution: use a sandbox/chroot or another machine to build binary packages.

Delete package, remembering all dependents, then rebuild them all.

Using binary packages:

- # pkg_info > /tmp/before
- # pkg_delete -r <pkg>
- # pkg_info > /tmp/after
- # diff /tmp/before /tmp/after
- # pkg_add <each> <deleted> <pkg>

But this requires you to have binary packages available! How do we do that?

Delete package, remembering all dependents, then rebuild them all.

Using binary packages:

- # pkg_info > /tmp/before
- # pkg_delete -r <pkg>
- # pkg_info > /tmp/after
- # diff /tmp/before /tmp/after
- # pkg_add <each> <deleted> <pkg>

But this requires you to have binary packages available! How do we do that?

- download all required packages from ftp.netbsd.org
- (regularly) bulk-build all packages yourself
- (regularly) build only the packages you actually need yourself

Using pkgsrc: bulk-building all packages

See /usr/pkgsrc/mk/bulk/*

- create build.conf and point \$BULK_BUILD_CONF to it
- # cd /usr/pkgsrc
- # sh mk/bulk/build
- read a good book

Warning: During the bulk build, all packages will be removed!

February 8, 2006

Using pkgsrc: bulk-building all packages

What you need:

- Iots of RAM and CPU power
- ~ 10 GB diskspace for *distfiles*
- ~ 8 GB diskspace for all resulting binary packages
- ~ 5 GB diskspace to extract and build everything

If you do not have a constant internet connection, then you can fetch all required distfiles at once:

cd /usr/pkgsrc
make fetch-list | sh

Using pkgsrc: bulk-building all packages

The bulk builds consist of three steps:

1. pre-build:

The script updates your pkgsrc tree via (anon)cvs, then cleans out any broken distfiles, and removes all packages installed.

2. the bulk build:

This is basically make bulk-package with an optimized order in which packages will be built. Packages that don't require other packages will be built first, and packages with many dependencies will be built later.

3. post-build:

Generates a report that's placed in the directory specified in the build.conf file named broken.html, a short version of that report will also be mailed to the build's admin.

Instructions on how to do this in a sandbox are available online.

Jan Schaumann

Using pkgsrc: bulk-building select packages

Using pkg_comp(1):

- automatically sets up and operates inside a chroot
- allows easy built of packages for other system versions
- specify which packages to build by setting BUILD_PACKAGES

Using pkg_chk(1):

- automatically updates packages to latest pkgsrc version
- easily build sets of packages for different hosts

Jan Schaumann

Using pkgsrc: Security Audits

security/audit-packages - show vulnerabilities in installed packages

pkg-vulnerabilities, maintained by NetBSD Packages Team:

# package	type of exploit	URL
<pre>[] mysql-client-4.1.[0-8]{,nb*} ethereal<0.10.9 koffice<1.3.5nb4 squid<2.5.7nb6 unarj<2.65nb1 suse_libtiff<9.1nb1</pre>	local-file-write remote-code-execution remote-code-execution buffer-overrun local-file-write remote-code-execution	<pre>http://cve.mitre.or http://www.ethereal http://www.kde.org/ http://cve.mitre.or http://cve.mitre.or http://cve.mitre.or</pre>
suse_x11<9.1nb1 suse_gtk2<9.1nb3	remote code execution remote-code-execution denial-of-service	http://cve.mitre.or http://cve.mitre.or
webmin<1.160 sun-jre14<2.6	local-file-write remote-code-execution	http://cve.mitre.or http://sunsolve.sun
sun-jdk14<2.6 sun-jre13<1.0.13	remote-code-execution remote-code-execution	http://sunsolve.sun http://sunsolve.sun
sun-jdk13<1.0.13 evolution14<1.4.6nb3	remote-code-execution remote-code-execution	http://sunsolve.sun http://www.gentoo.c
<pre>evolution<2.0.3nb1 enscript<1.6.5 bind-9.3.0</pre>	remote-code-execution remote-code-execution denial-of-service	<pre>http://www.gentoo.c http://www.security http://www.kb.cert.</pre>
p5-DBI<1.46nb2 f2c<20001205nb8	local-file-write local-file-write	http://cve.mitre.or http://www.debian.c
[]		

org/cgi-bin/cvename.cgi?name=CAN-2005-0004 al.com/news/item_20050120_01.html /info/security/advisory-20050120-1.txt org/cgi-bin/cvename.cgi?name=CAN-2005-0094 org/cgi-bin/cvename.cgi?name=CAN-2004-1027 org/cgi-bin/cvename.cgi?name=CAN-2004-1308 org/cgi-bin/cvename.cgi?name=CAN-2004-0914 org/cgi-bin/cvename.cgi?name=CAN-2004-0788 org/cgi-bin/cvename.cgi?name=CAN-2004-0559 n.com/search/document.do?assetkey=1-26-57708-1 n.com/search/document.do?assetkey=1-26-57708-1 n.com/search/document.do?assetkey=1-26-57708-1 n.com/search/document.do?assetkey=1-26-57708-1 org/security/en/glsa/glsa-200501-35.xml org/security/en/glsa/glsa-200501-35.xml vfocus.org/advisories/7879 .org/vuls/id/938617 org/cgi-bin/cvename.cgi?name=CAN-2005-0077 org/security/2005/dsa-661

Using pkgsrc: Other nifty tools

Useful packages:

- pkgtools/pkgdepgraph visual representation of installed packages
- pkgtools/pkgfind find packages by package name in pkgsrc
- pkgtools/pkglint check a pkgsrc entry for correctness (pkglint(1)); check for and remove out-of-date distfiles and binary packages (lintpkgsrc(1))
- pkgtools/pkg_tarup create a binary package from an already-installed package.

Useful variables:

- IGNORE_RECOMMENDED=YES
- DEPENDS_TARGET=package
- MASTER_SITE_OVERRIDE=ftp://your.mirror/pub/NetBSD/packages/distfiles/

Useful targets:

- make show-all-depends-dirs
- make show-var VARNAME=<VAR>

Jan Schaumann

Slide 51

pkgsrc – what's next?

Areas in which work is being done / ideas that have been suggested:

- using and bulk-building as non-root
- automated PLIST handling
- cross-building packages for slower architectures
- pkg_select a curses based pkgsrc browser / manager
- integration with sysinst/sushi(8)
- parallelizing bulk-builds
- extend audit-packages to include a pkg_ids

How you can help

- join tech-pkg@netbsd.org
- join *pkgsrc-wip* on SourceForge
- create new packages
- update existing packages
- Iook at PR database and submit patches
- port pkgsrc to other operating systems
- /usr/pkgsrc/doc/TODO

References

http://www.pkgsrc.org/ http://www.netbsd.org/ http://www.netbsd.org/Documentation/pkgsrc/ http://pkgsrc-wip.sourceforge.net/ http://www.netbsd.org/Gnats/category/pkg.html

pkg_add(1), pkg_info(1), pkg_delete(1), packages(7)